

Module 1 OFFICE APPLICATIONS

Module 1





INDEX

- ▶ Unit M1.1: word processing programmes
- ► Unit M1.2: spreadsheet programmes
- ► Unit M1.3: presentation programmes













Brainstorming:

How have you already used word processing programmes?

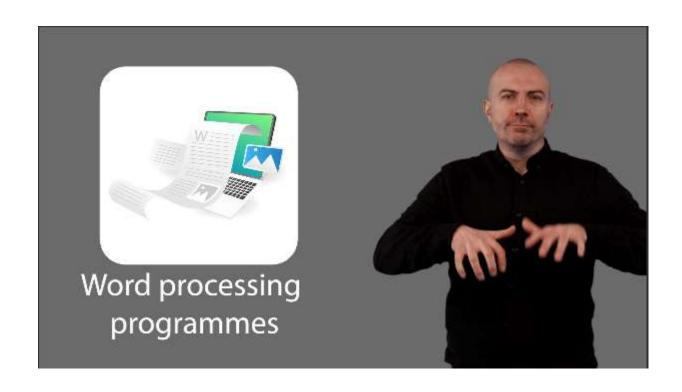


J

Warm Up Activity







https://tools.equalizent.eu/files/play/0/-1/9ee829f2-5323-4df9-8151-03a13934dbef

Video

- Watch the video
- What did you understand?
- ▶ What was new?
- Rewatch video
- Stop after each scene
- Show in programme





ACTIVITY 1

formatting

- explanation by trainer
- Worksheet «Formatting»







VOCABULARY

- Worksheet "word processing programmes – vocabulary"
- use Free Technology Signs vocabulary
- film video













ACTIVITY 2 - use of templates

Trainer shows template participant chose and adapt template for

- CV
- Business letter
- -











- Use grammar & spelling correction
- upload corrected text to GoogleDoc
- download complete text as pdf



"

ACTIVITY 3 – grammar & spelling correction





M1.2 SPREADSHEET PROGRAMMES





FREE TECH SIGNS

- Worksheet: Spreadsheet 1
- Which tasks can you solve with spreadsheet programmes?
- Check in the video:






Warm Up Activity







https://tools.equalizent.eu/files/play/0/-1/add614f0-9f3b-4599-aeb7-31bfe9458ee9

Video

- Watch the video
- Stop after each scene
- Show in programme
- Answer quiz question





ACTIVITY 1 - QUIZ

- Re-watch the video
- Pause after each scene
- Answer the question about the scene on Worksheet "Quiz spreadsheet"







ACTIVITY 2

food & drink list

- ► Enter the data from worksheet «food & drink list» in a spreadsheet programme
- ► Follow the instructions on the worksheet








- play quartet in pairs
- check matching cards:

https://freetechnologysigns.eu/
vocabulary/















Activity 4 – graphs and charts

Follow the instruction on worksheet "charts and graphs"







M1.3 PRESENTATION PROGRAMMES







What was the best presentation you ever saw?


What were the slides like?



Warm Up Activity







https://tools.equalizent.eu/files/play/0/-1/765e98b2-0b44-4ae0-9467-a1dfe6662e53

Video & Bingo

- Read the Bingo worksheet
- Watch the video
- Cross out all words that are signed
- All words crossed: You win!





ACTIVITY 1

Exercise: Presentations

- Prepare 5 slides for a topic of your choice
- Get into pair
- ► Give each other feedback
- Adapt the presentation







ACTIVITY 2 Vocabulary Chinese whispers

- o 2 groups
- sign word & explanation to person behind you
- fastest group: 3 pointsbest explanation: 5 points











Activity 3 – From text to slides

- Get into pairs
- Read plain text "presentation programmes"
- Make a presentation with slides about text









www. Free Technology Signs. eu



FreeTechSigns



FreeTechSigns



@FreeTechSigns





















© Free Technology Signs
All rights reserved.
Licenced to the
European Union under
conditions.



Funded by the European Union. Views and opinions expressed are however those of the author(s) only and do not necessarily reflect those of the European Union or the European Education and Culture Executive Agency (EACEA). Neither the European Union nor EACEA can be held responsible for them













